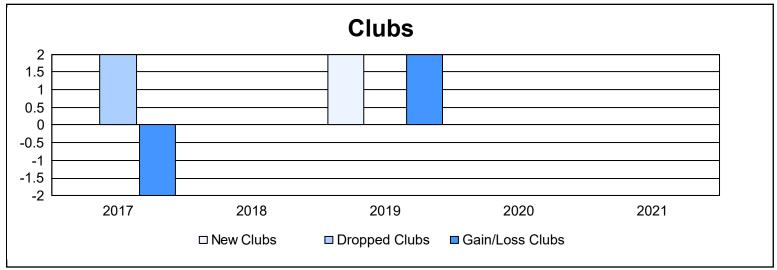
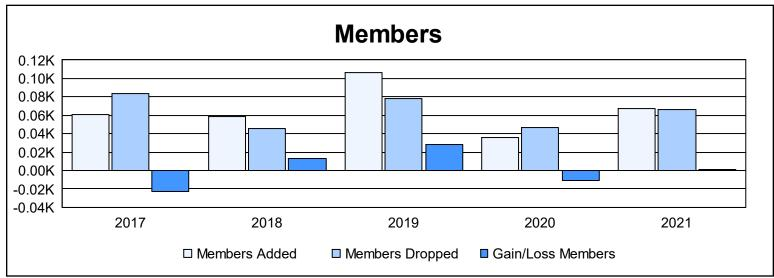
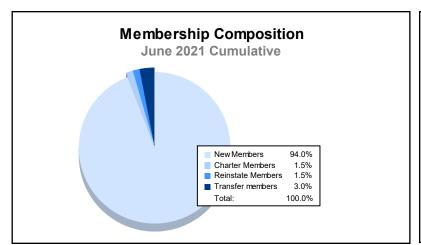
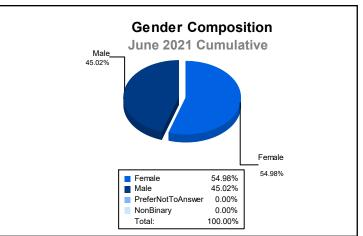
District 63 As of June 2021 Cumulative

Year	New Clubs	Dropped Clubs	Gain/ Loss Clubs	New Members	Charter Members	Reinstate Members	Transfer Members	Total Member Added	Total Members Dropped	Gain/ Loss Members
2016-2017	0	2	-2	54	2	2	3	61	84	-23
2017-2018	0	0	0	46	1	8	4	59	46	13
2018-2019	2	0	2	57	46	2	1	106	78	28
2019-2020	0	0	0	29	2	3	2	36	47	-11
2020-2021	0	0	0	63	1	1	2	67	66	1
Average	0	0	0	50	10	3	2	66	64	2









MBR0065 Page 2 of 2 5/10/2022 2:54:20AM